
## Helpful Resources for Podcast Metrics Subscribers

How to source Podcast Metrics reports, data, and more.





## **Contents**

- Podcast Metrics
- 2 Triton's Podcast Reports
- 3 Product Images
- 4 Report Images
- 5 Triton Digital Logos
- 6 Contact Information





## **About Podcast Metrics**

The Podcast Metrics measurement service is built in accordance with the IAB's Podcast Technical Measurement Guidelines, providing accurate and insightful data into the consumption of your podcast content.

Podcast Metrics enables you to view metrics by date range, geography, device, podcast name, episode title, and more.

Metrics include Downloads, Listeners, and Downloaded Hours.

Helpful Link: About the Metrics





## **About Triton's Podcast Reports**

Triton Digital's Podcast Reports list the Top Podcasts in a particular region, as measured by Triton's Podcast Metrics measurement service.

Podcast Reports are produced on a per country basis and are based on a 4-week reporting period.

The entities listed are ranked by Average Weekly Downloads and/or Listeners (varies by region) in accordance with the IAB Tech Lab's Podcast Technical Measurement Guidelines.

#### **Helpful Links:**

- Latest Podcast Reports
- Subscribe to Receive the Podcast Reports & Rankers via email
- 2021 Reporting Period Calendar



## **Podcast Reports**

Triton Digital's Podcast Reports list the Top Podcasts measured by Triton's Podcast Metrics

#### U.S. PODCAST REPORT

TOP 100 PODCASTS BY DOWNLOADS Podcasts Ranked by Average Weekly Downloads in the United States Reporting Period: May 2021 (May 3 - May 30)

#### U.S. PODCAST REPORT TOP 15 NETWORKS

Based on Average Weekly Users
Reporting Period: May 2021 (May 3 - May 30)

RANK	PODCAST NETWORK	SALES REPRESENTATION	# OF ACTIVE PODCASTS	AVERAGE WEEKLY USERS	AVERAGE WEEKLY DOWNLOADS	RANK CHANGE
1	Stitcher Media	SXM Media	459	9,163,399	35,317,758	<b>† 1</b>
2	NPR	National Public Media	55	7,425,526	35,162,199	<b>↓</b> 1
3	Audacy Podcast Network	Cadence13	500	5,542,005	17,982,442	
4	Audioboom	Audioboom	274	4,326,418	12,281,759	
5	AdLarge/cabana	AdLarge/cabana	134	4,173,613	13,050,876	
6	Cumulus Podcast Network	Cumulus Podcast Network/Westwood One	270	3,556,832	15,225,592	
7	Wondery	Wondery Brand Partnerships	102	2,910,636	9,589,764	
8	NBCUniversal News Group	SXM Media	46	2,764,770	9,926,761	
9	Kast Media	Kast Media	93	1,514,087	3,795,469	
10	WarnerMedia	WarnerMedia	114	1,437,168	3,698,251	
11	All Things Comedy	All Things Comedy	52	944,325	2,166,142	
12	FOX News Podcasts	FOX News Podcasts	48	735,796	2,665,171	
13	Salem Podcast Network	Salem Media Group	662	534,539	2,691,743	
14	CBC/Radio-Canada	Acast	333	236,461	685,707	
15	Bonneville International	Bonneville International	252	184,170	647,352	

RANK	PODCAST	PODCAST NETWORK	SALES REPRESENTATION	# OF NEW EPISODES	RAN CHAN	
1	NPR News Now	NPR	National Public Media	672	-	
2	Crime Junkie	audiochuck	AdLarge/cabana	4		
3	Up First	NPR	National Public Media	28		
4	The Ben Shapiro Show	Cumulus Podcast Network	Cumulus Podcast Network/Westwood One	24		
5	Dateline NBC	NBCUniversal News Group	SXM Media	8		
6	My Favorite Murder with Karen Kilgariff and Georgia Hardstark	Stitcher Media	SXM Media	12		
7	CounterClock	audiochuck	AdLarge/cabana	0	÷	
8	Morbid: A True Crime Podcast	Audioboom	Audioboom	9		
9	The Dan Bongino Show	Cumulus Podcast Network	Cumulus Podcast Network/Westwood One	24		
10	Fresh Air	NPR	National Public Media	24	į.	
11	The NPR Politics Podcast	NPR	National Public Media	21	4	
12	Planet Money	NPR	National Public Media	8	4	
13	Pod Save America	Audacy Podcast Network	Cadence13	8	4	
14	Freakonomics Radio	Stitcher Media	SXM Media	4	Į.	
15	Hidden Brain	Hidden Brain Media	SXM Media	8	t	
16	How I Built This	NPR	National Public Media	10	4	
17	Office Ladies	Stitcher Media	SXM Media	6		
18	The Charlie Kirk Show	Salem Podcast Network	Salem Media Group	56		
19	Conan O'Brien Needs A Friend	Stitcher Media	SXM Media	8	÷	
20	Mark Levin Podcast	Cumulus Podcast Network	Cumulus Podcast Network/Westwood One	20	÷	
21	Indicator from Planet Money	NPR	National Public Media	20		
22	Fox News Radio Newscast	FOX News Podcasts	FOX News Podcasts	673	4	
23	CNN 5 Things	WarnerMedia	WarnerMedia	42	Į.	
24	Consider This from NPR	NPR	National Public Media	23	4	
25	TED Radio Hour	NPR	National Public Media	4		
26	The Rachel Maddow Show	NBCUniversal News Group	SXM Media	19		
27	Super Soul	Stitcher Media	SXM Media	5	÷	
28	Wait Wait Don't Tell Me!	NPR	National Public Media	4		
29	The Michael Knowles Show	Cumulus Podcast Network	Cumulus Podcast Network/Westwood One	27		
30	Monday Morning Podcast	All Things Comedy	All Things Comedy	7	+	

#### U.S. PODCAST REPORT

#### **TOP 15 NETWORKS**

Based on Average Weekly Downloads
Reporting Period: May 2021 (May 3 - May 30)

			# OF A OTHER	AVED A OF WEEK!	AVED A OF WEEK V	DANK	
RANK	PODCAST NETWORK	SALES REPRESENTATION	# OF ACTIVE PODCASTS	AVERAGE WEEKLY DOWNLOADS	AVERAGE WEEKLY USERS	RANK CHANGE	
1	Stitcher Media	SXM Media	459	35,317,758	9,163,399	↑ 1	
2	NPR	National Public Media	55	35,162,199	7,425,526	<b>↓</b> 1	
3	Audacy Podcast Network	Cadence13	500	17,982,442	5,542,005		
4	Cumulus Podcast Network	Cumulus Podcast Network/Westwood One	270	15,225,592	3,556,832		
5	AdLarge/cabana	AdLarge/cabana	134	13,050,876	4,173,613	† 1	
6	Audioboom	Audioboom	274	12,281,759	4,326,418	<b>↓</b> 1	
7	NBCUniversal News Group	SXM Media	46	9,926,761	2,764,770		
8	Wondery	Wondery Brand Partnerships	102	9,589,764	2,910,636		
9	Kast Media	Kast Media	93	3,795,469	1,514,087		
10	WarnerMedia	WarnerMedia	114	3,698,251	1,437,168		
11	Salem Podcast Network	Salem Media Group	662	2,691,743	534,539	† 1	
12	FOX News Podcasts	FOX News Podcasts	48	2,665,171	735,796	<b>↓</b> 1	
13	All Things Comedy	All Things Comedy	52	2,166,142	944,325		
14	CBC/Radio-Canada	Acast	333	685,707	236,461		
15	Bonneville International	Bonneville International	252	647,352	184,170		



Reporting Period: May 2021 (May 3 - May 30)

2 of 9

TRITON

# Helpful Tips for Sourcing Your Measurement Data

To cite Triton Digital's service in articles or editorials:


"As measure by Triton Digital's Podcast Metrics measurement service..."

When sourcing our data at the bottom of presentations:

Source: Triton Digital's Podcast Metrics measurement service [YEAR]

When sourcing a Podcast Report:

Example: "Triton Digital's United States Podcast Report for September, 2021"





## **Triton Digital Logos**

- Our logo is an integral part of our brand and we need to ensure proper usage.
- The preferred use is the horizontal design over a white background.
- The logo should always be reproduced in full-color mode.
- Please be sure to leave a clear space (25% of the logo height) around the logo to maximize visual effectiveness. Nothing intrude into this clear space.
- If the logo needs to be placed on a dark background, contact Marketing directly to provide you with a two color version.
- Please attempt to use these standards in every opportunity.








### **Incorrect Logo Usage**

- Do not remove 'Triton Digital'
- Change the logo orientation
- Add effects to the logo. This includes bevel and emboss, lighting effects and drop shadows
- Place the primary logo on top of busy photography
- Attempt to recreate the logo
- Scale unproportionately
- Alter the colors or gradients
- Use the logo as a repeated pattern or "wallpaper"





# Questions, Comments, or Need Anything Additional?

Contact Marketing@TritonDigital.com

